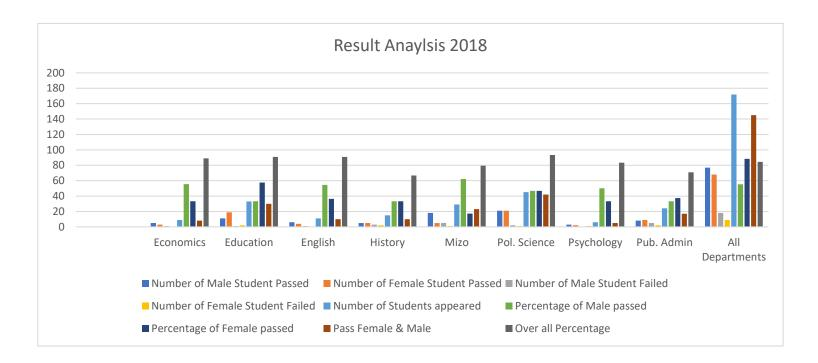


2018

Lalnunpuii 9th Rank Holder, Department of Political Science K Vanlalpeka 4th Rank Holder, Department of History

	Number of Students Passed		Number of Students Failed		Number of Students	Percentage of Male	Percentage of Female	Pass Female &	Over all
Department	Μ	F	Μ	F	appeared	passed	passed	Male	Percentage
Economics	5	3	1	0	9	55.6	33.3	8	88.9
Education	11	19	1	2	33	33.3	57.6	30	90.9
English	6	4	1	0	11	54.5	36.4	10	90.9
History	5	5	3	2	15	33.3	33.3	10	66.7
Mizo	18	5	5	1	29	62.1	17.2	23	79.3
Pol. Science	21	21	2	1	45	46.7	46.7	42	93.3
Psychology	3	2	0	1	6	50.0	33.3	5	83.3
Pub. Admin	8	9	5	2	24	33.3	37.5	17	70.8
All Departments	77	68	18	9	172	55.2	88.3	145	84.3







Analysis

- ➤ The overall pass percentage is 84%
- > Department of Political Science scored the highest 93.3%
- Department of History scored the lowest 66.7%
- ▶ The female pass percentage for all is 88.3%
- \blacktriangleright The male pass percentage for all is 55.2%

Action to be taken after analysis of the Results

- Each department has to identify students having a backlog, personal counselling is suggested to encourage them to clear during their semesters.
- ➢ Remedial classes have to be implemented for better results.
- > Cash incentive Award by the Faculty is encouraged to boost competition among the students.

(Dr. SAMUEL VL THLANGA) Coordinator

(Prof. C. LALTHLENGLIANA) Principal

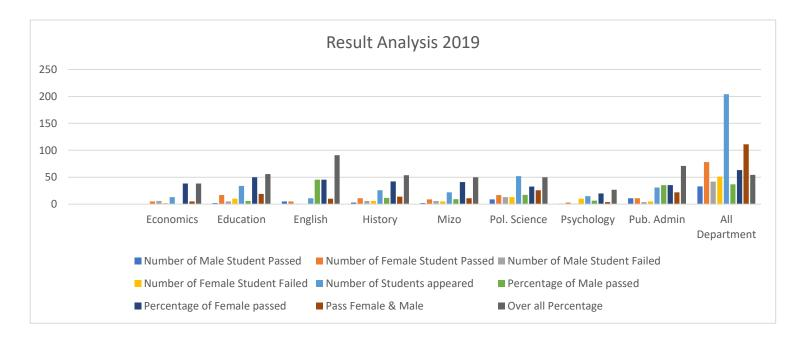


2019

Lalsangkimi 8th Rank Holder, Department of Psychology, Joseph Zoramchhana 5th Rank Holder, Department of Public Administration

	Number of Students Passed				Number			D	
Department	Μ	F	Μ	F	Students appeared	Percentage of Male passed	Percentage of Female passed	Pass Female & Male	Over all Percentage
Economics	0	5	6	2	13	0.0	38.5	5	38.5
Education	2	17	5	10	34	5.9	50.0	19	55.9
English	5	5	1	0	11	45.5	45.5	10	90.9
History	3	11	6	6	26	11.5	42.3	14	53.8
Mizo	2	9	6	5	22	9.1	40.9	11	50.0
Pol. Science	9	17	13	13	52	17.3	32.7	26	50.0
Psychology	1	3	1	10	15	6.7	20.0	4	26.7
Pub. Admin	11	11	4	5	31	35.5	35.5	22	71.0
All Department	33	78	42	51	204	36.8	63.2	111	54.4







Analysis

- ➤ The overall pass percentage is 54%
- Department of Public Administration scored the highest 71%
- > Department of Psychology scored the lowest 26%
- ➤ The female pass percentage for all is 63.2 %
- ➤ The male pass percentage for all is 36.8 %

Action to be taken after analysis of the Results

- The overall pass percentage is drastically down this year. All teaching staffs meeting is convened by the Principal to review the result.
- > Each department is requested to give special attention to students to improve the pass percentage.

(Dr. SAMUEL VL THLANGA) Coordinator

(Prof. C. LALTHLENGLIANA) Principal

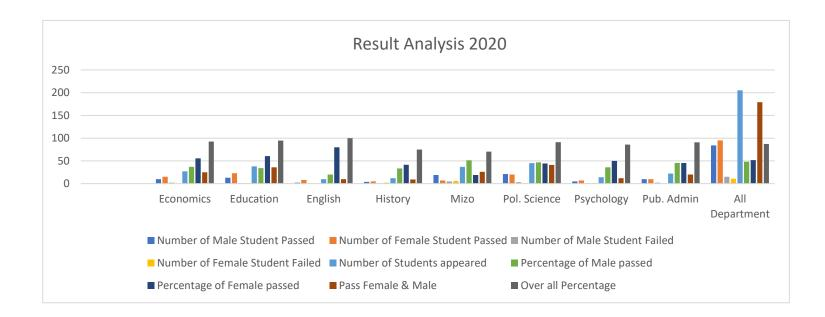


2020

Zonunchama 1st Rank Holder, Department of Psychology

		Number of Students Passed		Number of Students Failed					
Department	М	F	Μ	F	Number of Students appeared	Percentage of Male passed	Percentage of Female passed	Pass Female & Male	Over all Percentage
Economics	10	15	2	0	27	37.0	55.6	25	92.6
Education	13	23	1	1	38	34.2	60.5	36	94.7
English	2	8	0	0	10	20.0	80.0	10	100.0
History	4	5	1	2	12	33.3	41.7	9	75.0
Mizo	19	7	5	6	37	51.4	18.9	26	70.3
Pol. Science	21	20	3	1	45	46.7	44.4	41	91.1
Psychology	5	7	1	1	14	35.7	50.0	12	85.7
Pub. Admin	10	10	2	0	22	45.5	45.5	20	90.9
All Department	84	95	15	11	205	48.3	51.7	179	87.32







Analysis

- \blacktriangleright The overall pass percentage is 87.32%
- Department of English scored the highest 100%
- ▶ Department of Mizo scored the lowest 70.3%
- ▶ The female pass percentage for all is 51.7%
- \succ The male pass percentage for all is 48.3%

Actions to be taken after analysis of the Results

- Each department has to identify students having a backlog, personal counselling is suggested to encourage them to clear during their semesters.
- Remedial classes have to be implemented for better results.

(Dr. SAMUEL VL THLANGA) Coordinator

(Prof. C. LALTHLENGLIANA) Principal

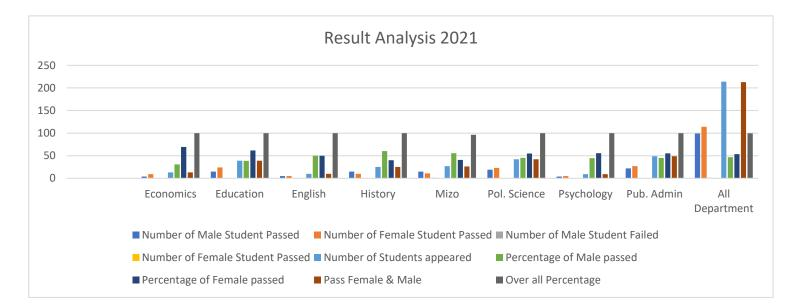


2021

Zoramdinthara 5th Rank Holder, Department of Political Science

	Number of Students Passed		Number of Students Failed		Number of Students	Percentage of Male	Percentage of Female	Pass Female &	Over all
Department	Μ	F	Μ	F	appeared	passed	passed	Male	Percentage
Economics	4	9	0	0	13	30.8	69.2	13	100.0
Education	15	24	0	0	39	38.5	61.5	39	100.0
English	5	5	0	0	10	50.0	50.0	10	100.0
History	15	10	0	0	25	60.0	40.0	25	100.0
Mizo	15	11	1	0	27	55.6	40.7	26	96.3
Pol. Science	19	23	0	0	42	45.2	54.8	42	100.0
Psychology	4	5	0	0	9	44.4	55.6	9	100.0
Pub. Admin	22	27	0	0	49	44.9	55.1	49	100.0
All Department	99	114	1	0	214	46.7	53.3	213	99.53







Analysis

- ➤ The overall pass percentage is 99.53%
- Seven departments namely Economics, Education, English, History, Political Science, Psychology and Public Administration all have 100% pass percentage.
- Department of Mizo scored the lowest percentage with 96.3%
- \blacktriangleright The female pass percentage for all is 53.3%
- \blacktriangleright The male pass percentage for all is 46.7%

Actions to be taken after analysis of the Results

- > There is a considerable improvement in the results, efforts must be taken to maintain these results.
- Teachers are advised to give a weekly test and assess them accordingly; the results should be notified to the students to create competition among themselves.
- > Teachers are advised to teach the students how to answer the questions to better improve their grades

(Dr. SAMUEL VL THLANGA) Coordinator

(Prof. C. LALTHLENGLIANA) Principal

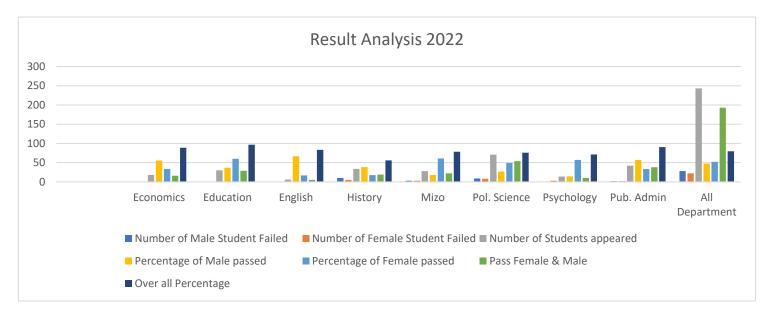
Page **12** of **16**



2022

	Number of Students Passed		Number of Students Failed		Number of Students	Percentage of Male	Percentage of Female	Pass Female &	Overall
Department	Μ	F	Μ	F	appeared	passed	passed	Male	Percentage
Economics	10	6	1	1	18	55.6	33.3	16	88.9
Education	11	18	1	0	30	36.7	60.0	29	96.7
English	4	1	1	0	6	66.7	16.7	5	83.3
History	13	6	10	5	34	38.2	17.6	19	55.9
Mizo	5	17	3	3	28	17.9	60.7	22	78.6
Pol. Science	19	35	9	8	71	26.8	49.3	54	76.1
Psychology	2	8	1	3	14	14.3	57.1	10	71.4
Pub. Admin	24	14	2	2	42	57.1	33.3	38	90.5
All Department	88	105	28	22	243	47.7	52.3	193	79.4







Analysis


- \blacktriangleright The overall pass percentage is 79.4%
- Department of Education scored the highest 96.7%
- Department of History scored the lowest 55.9%
- \blacktriangleright The female pass percentage for all is 52.3%
- \blacktriangleright The male pass percentage for all is 47.7%

Actions to be taken after analysis of the Results

- > To identify weak/slow learners and this should be accompanied by having conversations with their parents.
- > Teachers of each department should give students a target that they have to achieve and encourage them to achieve it.
- > To enable managing time for more studies, students should have their daily timetable approved by the teachers.

(Dr. SAMUEL VL THLANGA) Coordinator

(Prof. C. LALTHLENGLIANA) Principal



Some of the Citation



Page 16 of 16